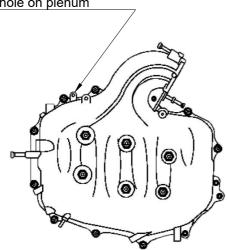
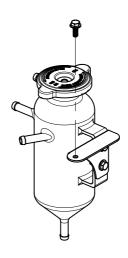
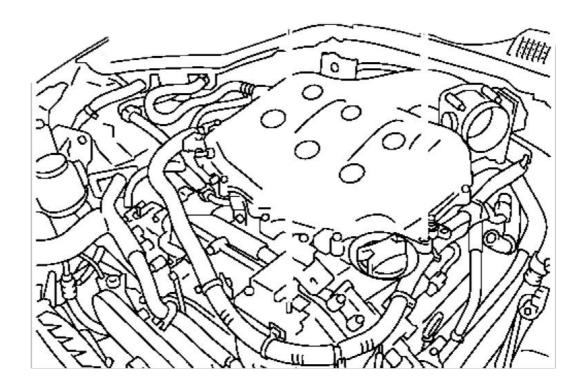
33DE-SWRL

** Recommended to install ALL hoses and the bracket PRIOR to installing into final position due to space limitations **

Swirl pot bracket to be installed into this threaded hole on plenum







4	1	SWIRL POT
3	3	M6 x 1.0 x 15 FLANGE BOLT
2	2	M6 x 1.0 FLANGE NUT
1	1	VQ35DE Swirl Pot Bracket
Item	Qty	Part Name
Parts List		

