GT86-TRTN 1/2

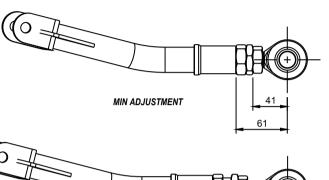
OEM Equivalent Length Ride Height A B OEM 74mm 47mm -25mm (1") 84mm 51mm -50mm (2") 94mm 56mm

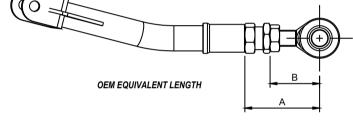
SHORTER = MORE AGGRESIVE

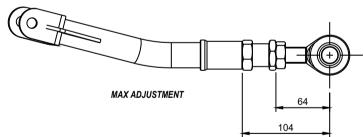
For more aggresive toe gain (toe in on compression) the arm length can be reduced in 5mm increments.

** Max reduction 10mm **

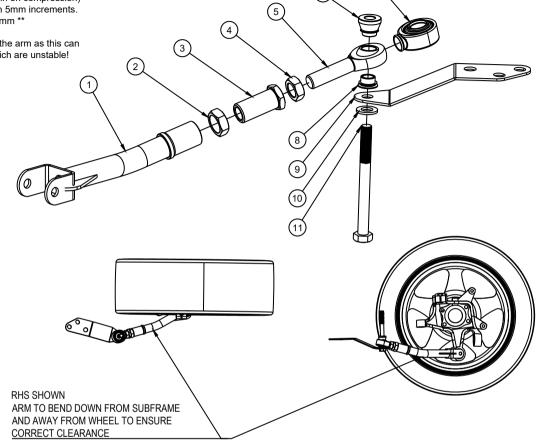
It is not recommended to extend the arm as this can give toe out characteristics which are unstable!







6	1	Upper Spacer			
5	1	PCML12TES	11	1	M14 x 1.5 x 150 Bolt
4	1	3/4-16 THIN NUT	10	1	M14 Washer
3	1	VERNIER SLEEVE M27x2	9	1	Traction Arm Brace
2	1	M27x2 JAM NUT	8	1	Lower Spacer
1	1	Traction Arm Main Body	7	1	PCML12T BOOT
Item	Qty	Part Name	Item	Qty	Part Name
Parts List			Parts List		



CRITICAL!

CHECK ROD END BEARING ALIGNMENT
AFTER TIGHTENING THE ADJUSTERS
ROD END TO BE PERPENDICULAR TO SPACERS



^{**} OEM ride height is approx 370mm from wheel centre to top of guard**

GT86-TRTN

2/2

